

NVivo Research Network Meeting Visual Insights Using NVivo



Introductions

NVIVO##



Ben Meehan Certified Platinum NVivo Trainer <u>benm@qdatraining.eu</u>



Simon Taylor Account Director, Enterprise <u>s.taylor@qsrinternational.com</u> +44 (0)1925 358 101



Agenda

- Introductions
- Polls
- Visuals Insights with NVivo Demo
- Upcoming Community Events
- Final Questions



Poll 1

Experience with NVivo (pick one)

- New User less than a year
- Used it for multiple projects
- Expert user used for years



NVIVO##

What tools do you use to create visuals? (Can pick more than one)

- Excel
- Tableau
- Word Documents
- Google Suite
- NVivo
- Other



NVIVO##

What visuals do you use in NVivo? (can pick more than one)

- Charts
- Maps
- Diagrams
- Tables
- Other

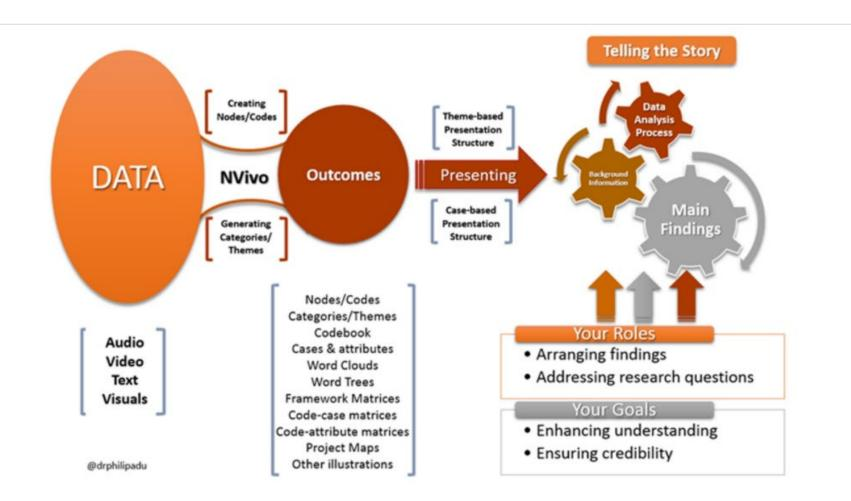
NVivo Supports A Wide Range Of Data



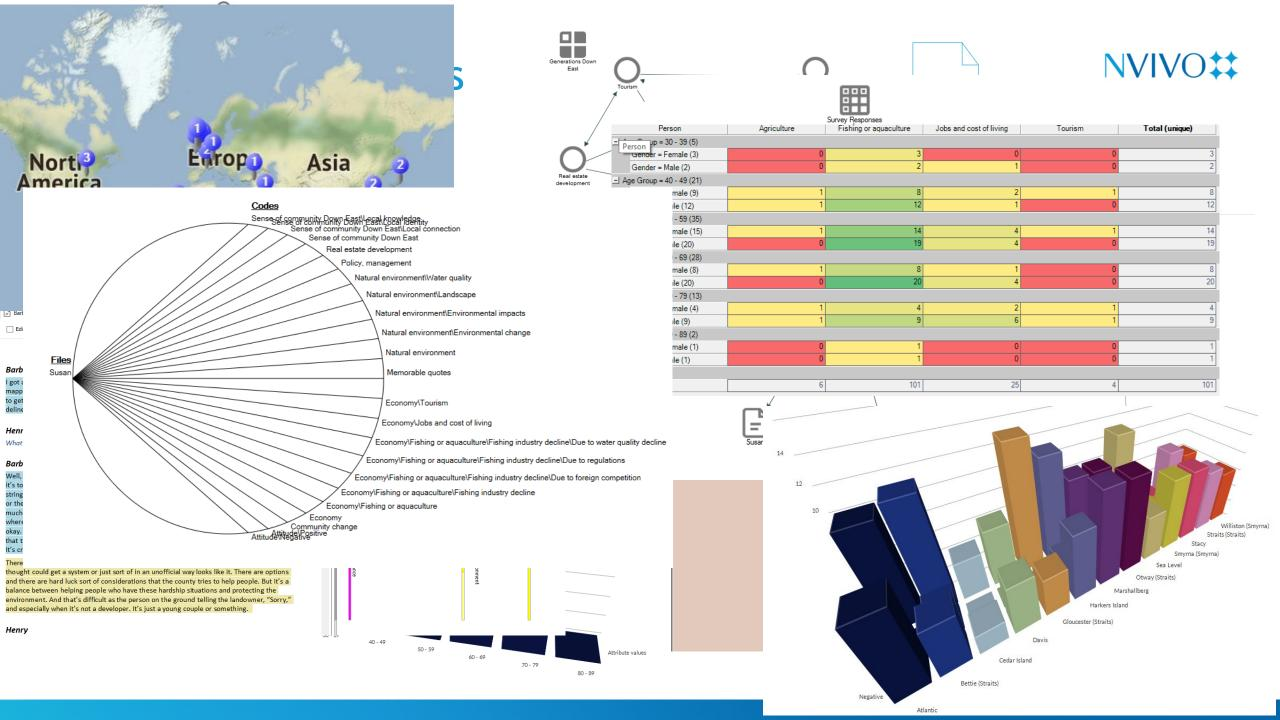


Telling a Story with Visuals in NVivo

NVIVO##

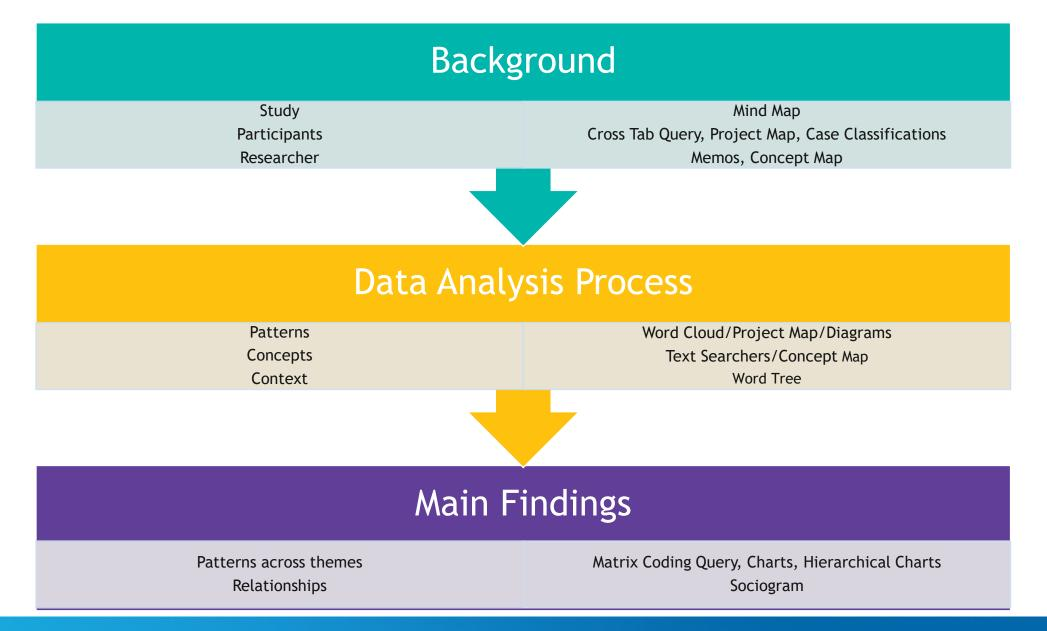


Adu, P. (2016). Presenting Qualitative Findings Using NVivo Output to Tell the Story. [PowerPoint slides]. SlideShare. Retrieved from https://www.slideshare.net/kontorphilip/presenting-qualitative-findings-usingnvivo-output-to-tell-the-story and link to NVivo Blog




Components for Visual Insights

NVIVO##



NVivo Tools to Explore and Visualize





See NVivo In Action

NVivo Community Forum



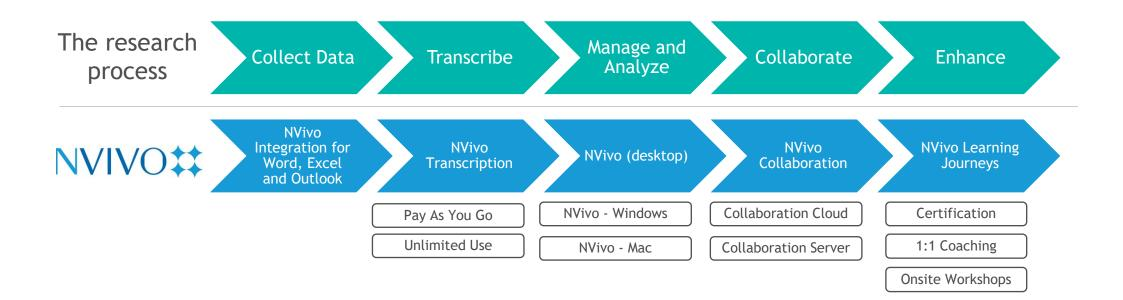
Continue the discussion by joining...

Visual Insights Club on the NVivo Community Forum

- Start a topic
- Reply to a topic
- Learn best practices

Customize NVivo To Suit Your Needs

Ē



NVIVO##

NVivo Resources Links

NVIVO##

Free Resources

- Getting Started with NVivo Videos
 - <u>Windows</u>
 - <u>Mac</u>
- NVivo eGuide
 - <u>Windows</u>
 - <u>Mac</u>
- On Demand Webinars

NVivo Academy

- <u>NVivo User Certification Course</u>
- Focused Learning Course Coding
- Virtual Training & Consultancy
- <u>Certified Expert Course</u>

NVivo Virtual Conference 2021 November 3-4

Transcending Boundaries in Qualitative Research

We welcome proposals exploring but not limited to:

- Cross-Disciplinary Research
- Multi-Method Research
- Innovating New Methods
- Culturally Responsive Research
- Innovative Ways of Using NVivo
- Cross-Sector Research including Academic, Commercial and Not-for-profit
- Hybrid Research Online and Face-to-face
- STEM Research
- Inspire Us!

Registration Open Until November 2



NVIVO##

NVIVO#



QSR Early Career Research Grant

- \$25,000 over two years for best qualitative or mixed methods study using NVivo
- Call for grant submissions 14 June 30 November 2021
- Apply Now
- Further information: Silvana di Gregorio, PhD, Research Director s.digregorio@qsrinternational.com

WEBINAR SERIES

Analyzing Qualitative Research: After the Interview

October 2021 - May 2022

Register Now



CHARLES VANOVER University of South Florida



KAKALI BHATTACHARYA University of Florida



JOSHUA L. GLAZER George Washington University



PAUL MIHAS University of North Carolina at Chapel



YVONNA S. LINCOLN Texas A&M University



SHERYL L. CHATFIELD Kent State University



JOHNNY SALDAÑA Arizona State University



ELISA M. GONZALEZ University of Houston



JESSICA GULLION Texas Woman's University

WEBINAR SERIES

Scholarly Writing

September - December 2021

Register Now



SHARON ZUMBRUNN Virginia Commonwealth University



VERONICA RICHARD Dissertation by Design



TAMARA M. WALSER University of North Carolina Wilmington

NVIVO# CĮtavi



JESSICA PARKER Dissertation by Design



MARIA K. E. LAHMAN University of Northern Colorado



MICHAEL S. TREVISANT Washington State University



NVivo Community - Connect With Fellow Researchers NVIVO

Share and Learn

- NVivo & SAGE Publishing Webinar Series
- <u>NVivo Podcast</u>
- <u>NVivo Virtual Conference</u>

Connect

- NVivo Research Networks
- <u>NVivo Community Forum</u>

Funding Opportunities

• Early Career Researcher Grant - \$25,000 USD



Join the NVivo Community





After seeing the visuals in NVivo what would you use in your own research projects? (5 minutes)

Researchers Role and Goals for Visual Insights



NVIVO